
Portable Surface Roughness Tester SURFTEST SJ-210 Series



Bulletin No. 2140

This is it! A small, lightweight, and extremely easy to use surface roughness measurement instrument that lets you view surface roughness waveforms right on the color LCD screen.

- Registered design in Japan, China, and the European Union.
- Design registration pending in the United States of America.



The Surftest SJ-210 is a user-friendly surface roughness measurement instrument designed as a handheld tool that can be carried with you and used on-site.



Easy to use

2.4-inch color graphic LCD with backlight

The color LCD provides excellent readability and an intuitive display that's easy to negotiate.

The LCD also includes a backlight for improved visibility in dark environments.

Simple key layout

The Surftest SJ-210 can be operated easily using the keys on the front of the unit and under the sliding cover.

∀Highly functional

Advanced data storage capabilities

Up to 10 measurement conditions and one measured profile can be stored in the internal memory.

Optional memory card

An optional memory card can be used as an extended memory to store large quantities of measured profiles and conditions.

Password protection

Access to each feature can be password-protected, which prevents unintended operations and allows you to protect your settings.

Multilingual support

The display interface supports 16 languages, which can be freely switched.

Stylus alarm (patent pending in Japan)

An alarm warns you when the cumulative measurement distance exceeds a preset limit.


Extensive analysis and display features

Complies with many industry standards

The Surftest SJ-210 complies with the following standards: JIS (JIS-B0601-2001, JIS-B0601-1994, JIS B0601-1982), VDA, ISO-1997, and ANSI.

Displays assessed profiles and graphical data

In addition to calculation results, the Surftest SJ-210 can display sectional calculation results and assessed profiles, load curves, and amplitude distribution curves.





Color graphic LCD

Intuitive display that's clear, sharp, and legible.

Large, 2.4-inch LCD

The large LCD provides excellent readability.

Backlight

The backlight improves visibility in dark environments.

Operation keys

- •The keys on the front of the unit and under the sliding cover are well-labeled and easy to use.
- •The user-friendly screen layout and arrow keys provide intuitive operability.
- Displayed settings can be changed easily by using the left and right arrow keys. (Patent pending in Japan.)
- Infrequently used keys are hidden under the sliding cover to prevent unintended operations.

Drive unit

The drive unit can be separated from the display unit by using a cable, allowing more flexible measurement. The driver can be separated and reattached in one simple step.



There are many different kinds of drive units and detectors available.



Battery

The battery charges in one quarter the time of previous Mitutoyo products.

High-speed USB communication

Data can be transferred to and from a computer via the high-speed USB interface.



Applicable standards

In addition to JIS and ISO, the Surftest SJ-210 also complies with ANSI and VDA standards.

4	Meas. C	ondit	on
	Stan	dard	
	JIS1	982	
	JIS1	994	
	JIS2	001	
	IS01	997	
	ANS	31	
	VD	A	

Multilingual support

The display interface supports 16 languages.

2010/03/09	Sec D (III)
Set E	nviron.
Select	Language
日本	語
Eng	lish
Deut	sch
Fran	çais
Italia	ano
Espa	añol

Memory card support

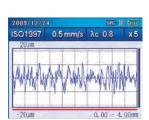
The memory card slot lets you store large amounts of data onto a memory card.

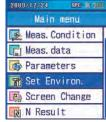


Many features in a compact body

Extensive display features that assist measurement

 The highly visible 2.4-inch color graphic LCD with backlight lets you see the screen easily even in dark environments.





Pass/fail results are displayed in color

2009/12/2	4	SPG [1
ISO1997	0.5 mm/s	λο 0.8	х5
Ra	3.	719	OK μm
Rq	4.	558	ψNG μm
Rz	21.	259	OK μm
Rp	10.	022	=NG

Advanced data storage capabilities

- Up to 10 measurement conditions can be stored in the internal memory. Conditions can be quickly read according to the workpiece.
- An optional memory card can be used as an extended memory to store large quantities of measured profiles and conditions. *See page 10 for details about the memory card.

Storage Capacity

storage capacity		
Data type	Internal memory	Memory Card (option)
Measured profiles	1	10000
Calculation result	10	10000
Measurement condition	10	500



- Many interface options:
- A USB interface is equipped as standard.
- •The Surftest SJ-210 also provides an RS-232C output, Digimatic output, printer output, and footswitch input.



Advanced features

- The multilingual display interface supports 16 languages, which can be freely switched.
- Access to features can be password-protected.
- A quick-charge, long-life battery is provided.



 Assessed profiles, load curves, and amplitude distribution curves can be displayed in addition to calculation results. Assessed profiles can also be zoomed up and down.

2009/12/24 ISO1997	src 🖺 ∰ 0.5 mm/s	
λο 0.8	x5	
BAC	ADC	
0	1 8 1	
*		
	N F	
100	100 0 × F	


- The display mode can be freely switched between portrait and landscape.
- Calculation results are displayed in large characters.

2009/12/2	1	SPC	
ISO1997	0.5 mm/s	λα 0.8	x5
Ra	3.	719	μт
Rq	4.	558	μm
Rz	21.	259	μт
Rp	10.	022	μm



Stylus alarm function

 An alarm warns you when the cumulative measurement distance exceeds a preset limit. This feature can be used to prevent problems that would be caused by worn out styli. Any value can be specified as the limit. (Patent pending in Japan)



Easy setting

 Displayed settings can be easily changed by pressing the left and right arrow keys under the sliding cover. For example, these keys can be used to switch the cutoff value (λc) and the number of sampling lengths (N) on the measurement screen.
 (Patent pending in Japan)



(Example of the measurement screen)

Setting parameters and recalculating results

The required parameters can be selected from the screen. The sub-menu also lets you specify detailed settings such as the tolerance. After completing measurement, the parameters can be changed and calculation can be executed again* using the new parameters.

*May not be possible, depending on the measurement conditions.

2010/03/09		SPC [] (III)
(0)	Param	eters
Star	ndard	IS01997
Profile		R
	Rg	Rz
Rp	Rv	Rsk
Rku	Rc	RSm
R∆q	Rmr	Rmr(c)
Rδc	Rt	Rz1max
Rk	Rpk	Rvk
Re-Ca	alc.	Submenu


Detector / Drive Units

Battery-powered portability scores when making surface roughness measurements on the shop floor.

Capable of performing measurements in any orientation, including vertical and upside-down. Optional accessories, such as a height gage adapter, allow measurements to be performed efficiently in various situations and setups.









A wide variation in system setup is possible with the detector + drive unit + display unit combination.

Highly functional detectors and drive units

The driver can be separated from the display unit and reattached in one easy step.



[Storing drive unit in Display unit]



Detector supplied as standard



Selectable from the following two items.

- Measuring force: 0.75mN Stylus profile: Tip radius 2µm Tip angle 60°
- Measuring force: 4mN Stylus profile: Tip radius 5µm Tip angle 90°

Standard drive unit

• Popular standard drive unit

Transverse tracing drive unit

• Best suited for measurement of • The detector is in the retracted narrow, shrouded workpiece features such as crankshaft, EDM parts, etc.

(Patent Registered in Japan)

Retractable drive unit

position at rest so it is immune from damage when inserted into a feature whose profile cannot be easily seen, such as a blind hole, etc.







Optional detectors

A wide range of optional detectors is available, including detectors for small holes, extra small holes, gear tooth surfaces, and deep grooves.

*See page 8 for details about the Detectors.

Carrying case

A convenient carrying case is supplied as standard for protecting the instrument in the field.



Specifications

Type of detector		Standard dr	ive unit type	Retractable drive unit type	Transverse tracing drive unit type	
Model No	Model No.		SJ-210 (4mN type)	SJ-210 (4mN type)	SJ-210 (4mN type)	
Order No.	inch/mm	(0.75mN type) 178-561-01A	178-561-02A	178-563-02A	178-565-02A	
X axis			.69" (1	7.5mm)	.22" (5.6mm)	
Measuring	Z axis Range		14200 μ	iin (-7900μin~+6300μin) / 360μm (-200μm ~	+160µm)	
range	(Detector) Range / Resolution	14170µin	/.8µin (360µm / 0.02)	um), 4000μin / .2μin (100μm / 0.006μm),1	000μin /.08μin (25μm / 0.002μm)	
Measuring s	speed		Measuring: 0.01, 0.	02, 0.03 in/s (0.25mm/s, 0.5mm/s, 0.75mm/s	/s) Returning: 1mm/s	
Measuring f	force / Stylus tip		0.75mN t	type: 0.75mN / 2µmR 60°, 4mN type: 4mN /	/5μmR 90°	
Skid force				Less than 400mN		
Applicable s	standards			JIS '82 / JIS '94 / JIS '01 / ISO '97 / ANSI / VD	A	
Assessed pr	ofiles			e / Roughness profile / DF profile / Roughn		
Evaluation p	parameters			Rsk, Rku, RPc, Rsm, Rmax, Rz1max, S, HSG, Mr2, A1, A2, Vo, Rpm, tp, Htp, R, Rx, AR		
Analysis gra	phs		В	earing area curve / Amplitude distribution co	urve	
Filters				Gaussian, 2CR75, PC75		
Cut off loss	λc		0.	003, 0.01, 0.03, 0.1" (0.08 , 0.25 , 0.8 , 2.5	mm)	
Cut off leng	λs			100, 300μin (2.5 , 8μm) or none		
Sampling lei	ngth		0.	.003, 0.01, 0.03, .1 " (0.08 , 0.25 , 0.8 , 2.5	mm)	
Number of S	Sampling lengths (xn)	Arbitrary 0.0		x6,x7,x8,x9,x10,) [(0.3~16.0mm: 0.01mm interval)]	x1, x2, x3, x4, x5, x6, x7, x8, x9, x10, Arbitrary .0118 ~ .22"(.0001" Interval) [(0.3 ~ 5.6mm: 0.01mm Interval)]	
LCD dimens	sions			1.45 x 1.93" (36.7×48.9 mm)		
Display languages		Japanese, English, German, French, Italian, Spanish, Portuguese, Korean, Traditional Chinese, Simplified Chinese, Czech, Polish, Hungarian, Turkish, Swedish, Dutch				
Calculation	result display	Vertical display: 1 parameter / 3 parameter / trace to measurements Horizontal display: 1 parameter / 4 parameter / trace to measurements (Horizontal display is invertable)				
Printing fund (Dedicated p	ction *1 rinter is required separately.)	Measurement conditions / Calculation results / Calculation results for each sampling length / Assessed profile / Bearing area curve / Amplitude distribution curve / Environment setting information				
External I/C)	USB I/F, Digimatic Output, Printer Output, RS-232C I/F, Foot SW I/F				
	Customization	Desired parameters can be selected for calculation and display				
	GO/NG judgment *2	By max value / 16% / Standard deviation				
	Storage of measurement condition	Save the conditions at power OFF				
Functions	Storage	Internal memory: Measurement condition (10sets), Measured profile (1set) Memory card (Option): 500 measurement conditions, 10000 measured profiles, 500 display images Text file (Measurement conditions / Measured profile / Assessed profile /				
	Calibration	Bearing area curve / Amplitude distribution curve) Saves last inputted nominal value of specimen / Average calibration with multiple measurement (Max.5 times) is available				
Power-savin	Calibration	Saves last iriputt	eu nominal value of s	Auto-sleep off function (10-600sec) *3	e measurement (iviax.5 times) is available	
Power-savin		Two-way power supply: battery (rechargeable Ni-MH battery) and AC adapter *Charging time: about 4 hours (may vary due to ambient temperature)				
	Displayunit	*End	urance: about 1000 me	asurements (differs slightly due to use condition	ns / environment)	
Size (WxDxH) Display unit		2.05 x 2.6" x 6.3" (52.1x65.8x160mm)				
Mass Drive unit			About 1 1	4.5 x .9 x 1.02" (115×23×26mm) bs (500g) (Display unit + Drive unit + Stand	and datactor\	
Standard accessories			12BAA303 Co 178-602 Roughness 12BAK699 12BAK700 Co 12BAK820 Protecti AC Ac Operatio Quick refere	nnecting cable *4 specimen (Ra 3.00µm) Carrying case alibration stage ve sheets for display dapter n manual ence manual ranty	12BAA303 Connecting cable *4 178-606 Roughness specimen (Ra 1.00µm) 12AAE643 Point-contact adapter 12AAE644 V-type adapter 12BAK699 Carrying case 12BAK700 Calibration stage 12BAK820 Protective sheets for display AC Adapter, Operation manual Quick reference manual, Warranty	

*1: Order the SJ-210 printer (No.178-421A, optional accessory) separately. See page 10 for details about the SJ-210 printer.

- *2: Standard deviation only can be selected in ANSI. 16% rule cannot be selected in VDA.
 *3: Auto-sleep function is invalid when AC adaptor is used.
- *4: For connecting the calculation display unit and drive unit.

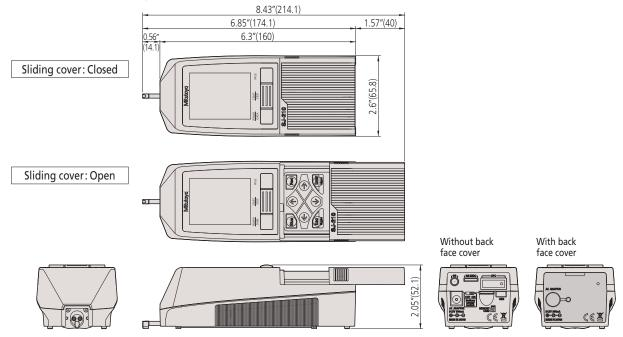


Dimension Display Unit and Drive Unit

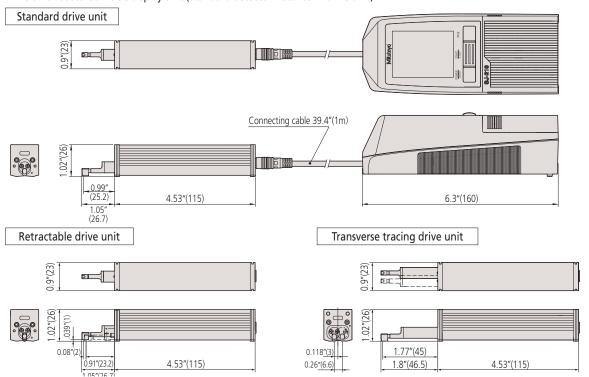
Display unit, Drive unit

Unit: inch(mm

Drive unit stored inside display unit (Standard detector installed in drive unit)



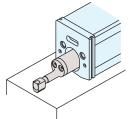
Drive unit not stored inside display unit (Standard detector installed in drive unit)



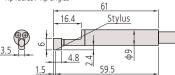
Dimensions Detectors and Drive units

Detectors Unit: inch(mm

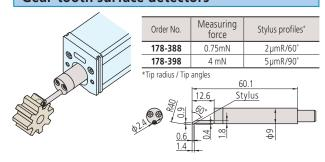
Standard detectors



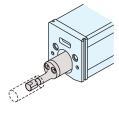
Order No.	Measuring force	Stylus profiles*	Remarks column	
178-296	0.75mN	2µmR/60°	Dedicated to the standard/retractable	
178-390	4 mN	5µmR/90°	drive unit	
178-387	0.75mN	2µmR/60°	Dedicated to the transverse tracing	
178-386	4 mN	5µmR/90°	drive unit	
178-395	0.75mN	2 µmR/90°	Dedicated to the standard/retractable	
178-391	4 mN	10µmR/90°	drive unit	
*Tip radius / Tip angles				



Gear-tooth surface detectors

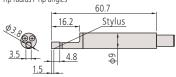


Small hole detectors

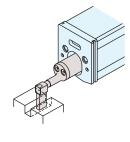


Order No.	Measuring force	Stylus profiles*	Remarks column
178-383	0.75mN	2µmR/60°	Minimum measurable hole
178-392	4 mN	5µmR/90°	diameter:4.5 mm

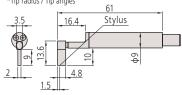
*Tip radius / Tip angles



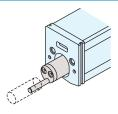
Deep groove detectors



Order No.	Measuring force	Stylus profiles*	Remarks column
178-385	0.75mN		Not available for the transverse
178-394	4 mN		tracing drive unit
*Tip radius /	Tip angles	C1	

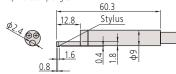


Extra small hole detectors



Order No.	Measuring force	Stylus profiles*	Remarks column
178-384	0.75mN	2µmR/60°	Minimum measurable hole
178-393	4 mN	5µmR/90°	diameter:2.8mm

*Tip radius / Tip angles



Drive units

Order No.	
178-230-2	Standard drive unit
178-233-2	S-Drive unit
178-234-2	S-Drive unit set (includes point-contat adapter)
178-235	R-Drive unit





Optional Accessories For Drive Unit

Drive unit accessories

Nosepiece for flat surface

No.12AAA217

*Not available for the transverse tracing drive unit.

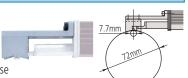




V-type adapter

No.12AAE644

- *Transverse tracing drive unit type standard
- *Dedicated to the transverse tracing drive unit.



Extension rod (50mm) (Note: Extension is possible with only a single rod.)

No.12AAA210

*Not available for the transverse tracing drive unit.



Support feet set

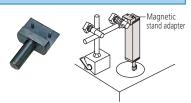
No.12AAA216

*Not attachable to the detector side of the transverse tracing drive unit.



Magnetic stand adapter

No.12AAA221 (ø8mm) No.12AAA220 (ø9.5mm)



Nosepiece for cylindrical surface

No.12AAA218

*Not available for the transverse tracing drive unit.

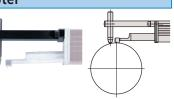




Point-contact adapter

No.12AAE643

- *Transverse tracing drive unit type standard
- *Dedicated to the transverse tracing drive unit.



Extension cable (1m) (Note: Extension is possible with only a single cable.)

No.12BAA303

*For connecting between calculation display unit and drive unit.

Vertical positioning adapter

No.12AAA219

*Not available for the transverse tracing drive unit.





Height gage adapter

No.12AAA222 (9<9mm) No.12AAA233 (1/4in×1/2in)



Setting attachments

* Not available for the transverse tracing drive unit

Enhances measurement efficiency by facilitating the measurement setup of multiple workpieces of the same type and of the hard-to-access sections of a workpiece.

Setting attachment: V type for measuring in the cylinder axis direction

No.178-033

The V-width is adjustable to the cylinder diámeter facilitating axial measurement of a wide range of cylinder diameters.

• Adjustable range: ø 5 ~ 150mm



Setting attachment: Magnetic slider type

No.178-034

The magnet attached to the frame bottom surface allows taking hands-free measurement on the wall.



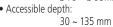
Setting attachment: Inside diameter type

No.178-035

Greatly facilitates measurement of internal wall surfaces, for example, a cylinder block.

Applicable diameter:

ø 75 ~ ø 95mm





Optional Accessories For External Equipment

Printer for SJ-210

Assessed profiles and calculation results and curves can be printed out by connecting the SJ-210-dedicated printer, which is palm sized 3.7 x 4.9 x 2.7" (WxDxH: 93x125x70mm) and can run on an internal battery.

- Power supply can be selected. (AC adapter or battery pack)
- Printable items: Measurement conditions, calculation results, assessed profile, bearing area curve (BAC), amplitude distribution curve (ADC), and environment settings.



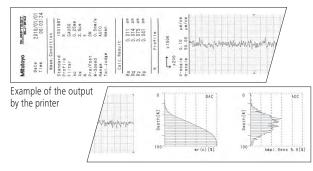
178-421A

Unit configuration:

- ① Printer main unit
- ② Printer connecting cable
- ③ Printing paper 6-pack
- 4 Battery pack 1 piece
- ⑤ Exclusive use AC adaptor (with AC power cord)

1 piece





Printer for SJ-210 supplies:
Printing paper (5-pack) No. 12AAA876

Digimatic mini processor DP-1VR

By connecting this printer to the Surftest SJ-210's digimatic output, you can print calculation results, perform a variety of statistical analyses, draw a histogram or D chart, and also perform complicated operations for X-R control charts.



SJ-210 → DP-1VR Connecting cable 1m: No. 936937 Digimatic SPC cable 2m: No. 965014 Digimatic SPC cable

Memory card

A memory card for saving 500 measurement conditions, 10,000 measured profiles, 500 display images, text file (measurement conditions, measured profiles, assessed profiles, BAC, ADC)



*Not all memory cards can be recognized. Please use the memory card recommended by Mitutoyo.

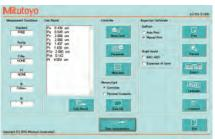
No. 12AAL069




Optional Accessories For External Output

Simplified communication program for SURFTEST SJ series

The Surftest SJ-210 has a USB interface, enabling data to be transferred to spreadsheet or other software. We also provide a program that lets you create inspection record tables using a Microsoft Excel* macro.





Required environment*:

OS Windows 2000 SP4
Windows XP
Windows Vista
Windows 7 (32/64 bit)

Spreadsheet software:
Microsoft Excel 2000
Microsoft Excel 2002
Microsoft Excel 2007

*Windows OS and Microsoft Excel are products of Microsoft Corporation.

The optional USB cable is also required.

USB cable for SJ-210 series (2m)

No. 12AAL068

This program can be downloaded for free from the Mitutoyo website.

http://www.mitutoyo.com

Footswitch

A footswitch is used to trigger measurement. This tool is very useful in cases where you need to measure the same workpiece multiple times using jigs and other fixtures.




Input Tool: Calculation results input unit

Surftest SJ-210 calculation results can be loaded directly into commercial spreadsheet software via this unit simply by connecting it to the USB connector on a computer or a PS/2 type keyboard connector. (See Catalog No. E4250-264 for details.)



USB keyboard signal conversion model IT-012U No. 264-012-10 PS/2 keyboard signal conversion model IT-005D No. 264-005



Note: All information regarding our products, and in particular the illustrations, drawings, dimensional and performance data contained in this printed matter as well as other technical data are to be regarded as approximate average values. We therefore reserve the right to make changes to the corresponding designs. The stated standards, similar technical regulations, descriptions and illustrations of the products were valid at the time of printing. In addition, the latest applicable version of our General Trading Conditions will apply. Only quotations submitted by ourselves may be regarded as definitive.

Mitutoyo products are subject to US Export Administration Regulations (EAR). Re-export or relocation of Mitutoyo products may require prior approval by an appropriate governing authority.

Trademarks and Registrations

Designations used by companies to distinguish their products are often claimed as trademarks. In all instances where Mitutoyo America Corporation is aware of a claim, the product names appear in initial capital or all capital letters. The appropriate companies should be contacted for more complete trademark and registration information.

We reserve the right to change specifications and prices without notice.

Coordinate Measuring Machines

Vision Measuring Systems

Form Measurement

Optical Measuring

Sensor Systems

Test Equipment and Seismometers

Digital Scale and DRO Systems

Small Tool Instruments and Data Management

Mitutoyo America Corporation

www.mitutoyo.com

One Number to Serve You Better 1-888-MITUTOYO (1-888-648-8869)

M³Solution Centers

Aurora, Illinois (Corporate Headquarters)

Westford, Massachusetts Huntersville, North Carolina Mason, Ohio Plymouth, Michigan City of Industry, California Birmingham, Alabama Renton, Washington

